

INVERTER SERIES FLOOR STANDING CABINETS A1000



Content

▶ 02 **About YASKAWA** Experience and Innovation

A1000 Floor Standing System

- ▶ 04 A complete Inverter Package
- ▶ 06 Tailor-made with the Options You Need
- ▶ 08 Applications Specific Solutions
- ▶ 09 Engineering Tools
- ▶ 10 Specifications and Options
- ▶ 10 Weight and Dimensions
- ▶ 12 Type Description
- ▶ 13 A1000 Key Features

Experience and Innovation

For almost 100 years YASKAWA has been manufacturing and supplying mechatronic products for machine building and industrial automation. Our standard products as well as tailormade solutions are famous and have a high reputation for outstanding quality and reliability.

YASKAWA is the leading global manufacturer of inverter drives, servo drives, machine controllers, medium voltage inverters, and industrial robots. Founded in 1915, we have always been a pioneer in motion control and drive technology, launching product innovations, which optimise the productivity and efficiency of both machines and systems.



Today we produce more than 1.8 million inverters per year. Considering this, YASKAWA is probably the biggest inverter manufacturer in the world.

Furthermore, with a yearly production of more than 800,000 servo motors and



20,000 robots we offer a wide range of products for drive automation processes in many different industries such as mining, steel, machine tools, automotive, packaging, woodworking, textiles and semiconductors. YASKAWA technology is used in all fields of machine building and industrial automation.

Wherever You Are – Our Local Support is Near.



Employing more than 14,300 people worldwide

More than 1,350 employees in worldwide service network

More than 1,200 employees in Europe

Ready to Use A1000 Panel Drive

A1000 floor standing drive systems are configurable drives made to fit customer's needs. Made to your specification, fully preassembled and tested by us it is a ready to use solution that minimizes cost and effort for design and installation.

Benefits

- Customizable to customers needs
- Complete package from one supplier
 - No need for design, testing, assembly
 - Simple procurement only one item number
 - One partner for Sales, Support, Service
- Selected components
- Thermally, mechanically and electrically tested for guaranteed long life reliable operation even in harsh environment
- Saves time during installation and commissioning

Features

- > 380 to 480 V, 90 to 315 kW (355 kW ND)
- ► Proven A1000 drive performance
- Available in IP23 or IP54 for wet and dusty environment
- ▶ IP54 with separate air flow for electronics and power section cooling
- Full text LCD keypad as standard on door
- Configurable with EMC filters, fuses, circuit breaker, mains switch, ...
- Optional extension bay for additional equipment like PLCs and other control circuits
- ► Compliant with CE and EMC requirements
- Designed for 10 years maintenance free operation*

Applications

















Built for Your Individual Demands

With an innovative cooling system, extendability for a broad range of options and a multi-language panel display the A1000 floor standing frequency inverter combines ease of use with an optimum of performance even in harsh environments.

Control Section

Air Outlet for

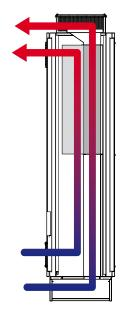
Air Outlet for Power

Section

Advanced Cooling System for IP54

To ensure an optimum ventilation in humid or dusty environment the cooling is separated into two different airflow circuits.

- Power Section Airflow The air is pulled through the grills on the floor plinth into an air duct which directs the air through the inverter heatsink and out into the extraction hood out via the top air duct
- Control Section Airflow Air enters the control section via a bottom door mounted air filter passes through the control section and out of the cabinet via a top door mounted extraction fan




Extendable for More Options

- Standard units in three different cabinet sizes
- If significant additional hardware is required, an optional 400 mm wide bay is available providing a double door arrangement
- Configuration with extension bay mounted left or right



OPTIONAL



IP23 Enclosure

Cooling via air inlet grills on the floor plinth and a roof mounted air outlet hood

IP54 Enclosure

- Separated air flow to limit the pollution on electronic parts
- Cooling of electronics section via thermostatically controlled extraction fan

Multi-language Panel Display as Standard

- ► Clear Text LCD panel in 8 languages (soon 13)
- Change parameters, control or monitor the drive without opening the panel door

DC Choke built-in



Optional Mains Switch with Through-door Handle

Steel Cabinet in Colour RAL 7035

Air Intake for Power Section

Combine What is Needed You Choose - We Supply

The A1000 floor standing frequency inverter is highly configurable to match your needs. By combining the various options you receive an A1000 floor standing drive that fits perfectly in your production environment.

EMC Filter

Choose EMC filters for TN or IT Networks



Communication Options

- ► RS-422/485 (MEMOBUS/Modbus at 115.2 kbps) standard on all models
- Option cards available for all major fieldbuses























Power Options Input

- ► Choose between fuse protection or automatic line circuit breaker for protection in case of failures
- Mains switch for disconnecting from the power line optionally with through-door handle





Power Options Output (Output Reactor)

Choose output reactors for gentle motor operation especially with long motor cables.



Braking Option

For applications with dynamic braking A1000 floor standing drives can be ordered with braking choppers pre-installed.



Customised Option Bay

- ► Panel extension for individual components such as a PLC, a power supply or others
- Can be attached left or right to the main panel





I/O and Speed Feedback Options

- Line Driver and HTL encoder interfaces available for ultra high precision and dynamics
- Analogue or digital I/O interface cards for extended connectability of PLCs, sensors, and other equipment



Copy Unit

- Allows parameter settings to be easily copied from the drive or uploaded for quick setup using the operator.
- For fast back up of settings and instant programming.



Open for Your Applications

A1000 Inverters are developed to master almost every required situation. For a range of specific applications YASKAWA provides solution concepts which allows our premium inverters to go even a step further.

Electronic Line Shaft

- Angle-synchronous master-slave operation (1:n) without additional controls
- Simplified maintenance and enhanced reliability thanks to streamlined mechanics
- Increased productivity with on-the-fly adjustable gear ratio and without machine downtime



Positioning

- Precise positioning without an external position controller, rotary and linear
- Integrated brake controls
- ► Flexible control via digital I/Os or fieldbus communications
- Positioning by drive ensures accuracy and speed while allowing lower performane control PLC



Winder

- Precise winding and unwinding of a wide variety of materials including wire, sheet metals, fabrics, packaging films, paper, and textiles.
- Integrated diameter calculator makes external diameter sensors unnecessary
- ▶ Web tension is controlled using direct torque control, dancer control or via load cell



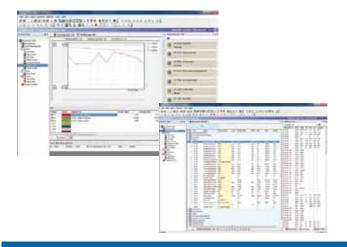
Crane

- High starting torque with or without a speed sensor
- ▶ Ultra Lift function for increased cost-effectiveness and shorter cycles times
- Intelligent brake controls for increased safety
- ▶ High starting torque



DriveWizard Plus

Manage the unique settings for all your drives right on your PC. An indispensable tool for drive setup and maintenance Edit parameters, access all monitors, create customized operation sequences, and observe drive performance with the oscilloscope function.



- Convenient PC-based drive-setup, monitoring and diagnostic functions
- Built-in scope function
- Online and offline parameter editing
- Parameter backups

DriveWorksEZ® - Customise Your Drive

DriveWorksEZ® adds programmable functions that can tailor the A1000 Series drive to the machine without the help of external controllers such as a PLC. This provides the user with easy access to the power of the inverters through an icon-based, graphical programming environment.

Easy to Use

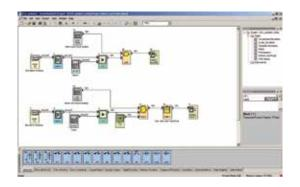
▶ DriveWorksEZ® has an intuitive, easy to use programming interface. Application programs can be created in a matter of minutes. Compiling and downloading takes seconds resulting in less development time.

Fast Execution Time

▶ Regardless of size or complexity DriveWorksEZ® programs are executed in a 1 ms cycle. This allows more precise machine operation, guaranteeing maximum performance across a wide range of applications.

Flexible

▶ With a wide variety of function blocks to choose from DriveWorksEZ® offers nearly unlimited control schemes due to direct access to all input/output registers and a multitude of logical, numeric and other functions. Machine design and control is more flexible than with a central controller.



On-Line Monitoring

▶ DriveWorksEZ® makes it easy to debug and troubleshoot an application program. The status of each function block is continuously updated which takes the guesswork out of troubleshooting the program.

Process Control

▶ DriveWorksEZ® includes a comprehensive PID control function block for machine processes. The PID control loop is extremely configurable and can be used to control almost any process variable.

Specifications

operating Environment ► Ambient Temperature 0 to +40 °C

► **Humidity** 95% RH or less (non condensating)

► **Storage Temperature** —20 to +60 °C (short-term temperature during transportation)

► Altitude Up to 1000 meters (output derating of 1% per 100 m above 1000 m, max. 3000 m)

► **Shock** 10 to 20 Hz: 9.8 m/s²; 20 to 55 Hz: 2.0 m/s²

► **Standards** CE, RoHS

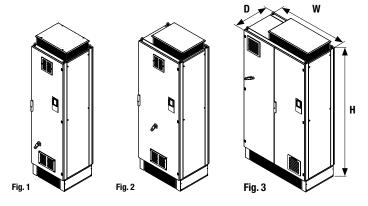
▶ **Protection Design** IP23/IP54 for indoor use

ower Ratings

A14□□□□	0208	0250	0296	0362	0414	0515	0675		
Maximum Applicable Heavy Duty		90	110	132	160	185	220	315	
Motor Capacity (kW)	Normal Duty	110	132	160	185	220	250	355	
Rated Voltage / Rated Frequ	ency	Three-phase 380 to 480 VAC, 50/60 Hz							
Allowable Voltage Fluctuation		-15 to +10%							
Allowable Frequency Fluctua	± 5%								
Rated Output Current (A)	Heavy Duty	180	216	260	304	370	450	605	
	Normal Duty	208	250	296	362	414	515	675	
Overload Tolerance	Heavy Duty Rating: 150% of rated output current for 60 s Normal Duty Rating: 120% of rated output current for 60 s								
Carrier Frequency	User-adjustable between 2 and 10 kHz								
Maximum Output Voltage (V)	Three-phase 380 to 480 V (proportional to input voltage)								
Maximum Output Frequency (Hz)		400 Hz				150 Hz			

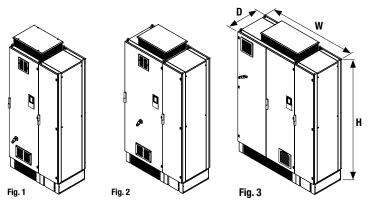
Options							
	Item	Description	Model Code				
Input / Output	 Analogue Input Digital Input Analogue Monitor Digital Output 	3 channel high resolution analogue input option -10 to +10 VDC ($20 \text{ k}\Omega$, Res. 1/8192) 4 to 20 mA (500Ω , Res. 1/6554) Digital input for 16-bit speed reference setting 2 channel analogue output option -10 to +10 VDC (Res. 1/2048) 8 channel digital output option 6 photo couplers (48 V , 50 mA or less), 2 relay contact outputs max 250 VAC/30 VDC, 1 A	AI-A3 DI-A3 AO-A3 D0-A3				
Communication	Communication Interface Unit	CANopen CC-Link DeviceNet EtherCAT EtherNet/IP MECHATROLINK-2 Modbus/TCP POWERLINK PROFIBUS-DP PROFINET	SI-S3 SI-C3 SI-N3 SI-ES3 SI-EN3 SI-T3 SI-EM3 SI-EL3 SI-P3 SI-EP3				
Speed Feedback	Open Collector TypeLine Driver Type	Phase A, B, and Z pulse (complementary type), max. 50 kHz Phase A, B, and Z pulse (differential pulse) (RS-422), max. 300 kHz, pulse monitor output	PG-B3 PG-X3				
Others	➤ 24 V Power Supply ➤ USB Copy Unit	Provides power supply for the control circuit and option boards when main circuit power is off USB converter for PC Tool usage and copy unit for easy parameter setup duplication and backup in one	PS-A10H JVOP-181				

Standard Units



Model	Protection	Max. Applicable Motor Capacity [kW]		Figure	Dimensions in mm			FS Drive
A14 🗆 🗆 🗆 🗆	Class	Normal Duty	Heavy Duty	Figure	W	Н	D	Net Weight* (kg)
0208 A	IP23	110	90				50 600	212
0250 A	IP23	132	110	4	600			229
0296 A	IP23	160	132	' '	620			233
0362 A	IP23	185	160			2350		238
0414 A	IP23	220	185	2	800			266
0515 A	IP23	250	220	3	1200			357
0675 A	IP23	355	315	3	1200			360
0208 K	IP54	110	90				0 600	217
0250 K	IP54	132	110		000	20		234
0296 K	IP54	160	132	' '	620			238
0362 K	IP54	185	160			2350		243
0414 K	IP54	220	185	2	800			271
0515 K	IP54	250	220	_	1000			362
0675 K	IP54	355	315	3	1200			365

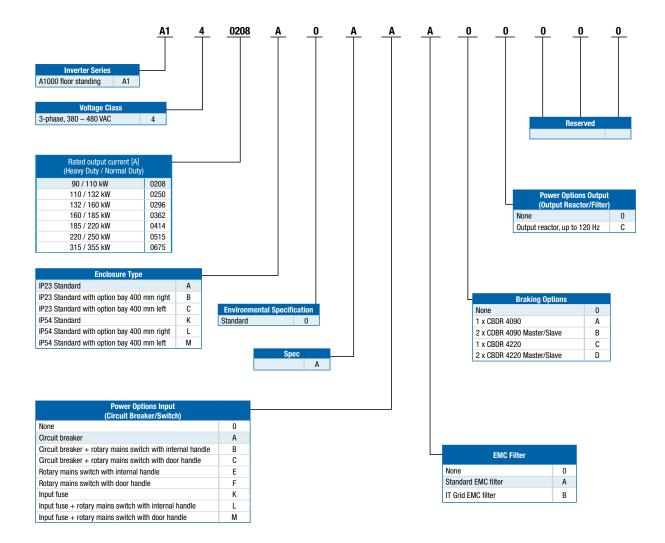
Option Bayed Units



Model	Protection	Max. Applicable Motor Capacity [kW]		Figure	Dimensions in mm			FS Drive
A14 🗆 🗆 🗆 🗆	Class	Normal Duty	Heavy Duty	riguie	W	Н	D	Net Weight* (kg)
0208 B/C	IP23	110	90	1			350 600	307
0250 B/C	IP23	132	110		1000			324
0296 B/C	IP23	160	132		1020	2350		328
0362 B/C	IP23	185	160					333
0414 B/C	IP23	220	185	2	1200			361
0515 B/C	IP23	250	220	_	1600			452
0675 B/C	IP23	355	315	3				455
0208 L/M	IP54	110	90		1020			312
0250 L/M	IP54	132	110					327
0296 L/M	IP54	160	132	l		2350	600	333
0362 L/M	IP54	185	160					338
0414 L/M	IP54	220	185	2	1200			366
0515 L/M	IP54	250	220		1600			457
0675 L/M	IP54	355	315	3				460

 $^{^{\}ast}$ Depending on configuration weights may vary.

Model Number Key



A1000 - Simplifying Equipment


With the A1000 equipment life becomes easier. Just one drive for any motor let's you reduce the variety of drives and reduce maintenance efforts. A drive with dual rating saves cost and space by using a drive a size smaller than normally required. And the A1000 combines Functional Safety with energy efficiency.

One Drive - Any Motor

▶ Induction or permanent magnet motors, with or without encoder, A1000 drives precisely control any motor. Motor data auto tuning in stand still condition simplifies commissioning, saves time and assures maximum motor control performance

Dual Rating

Besides Heavy Duty rating A1000 offers Normal Duty rating for applications with variable torque. Normal Duty Rating allows A1000 to drive a motor that normally requires a larger drive, thus saving not only space but also cost

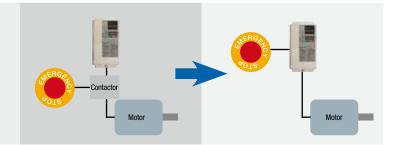


Energy Efficiency

- ▶ Built in PID block for efficient control of pressure, flow, or other process variables can replace energy wasters like damper or bypass control
- Energy Saving algorithm continuously operates the motor at its point of maximum efficiency, thus reducing energy consumption to the minimum

Functional Safety built in

➤ The build in STO function replaces emergency relays – less parts, electronics instead of mechanics improve reliability while reducing cost



Reliable Operation

- ▶ A1000's Kinetic Energy Buffering function allows a controlled ramp down and restart during short power loss periods. It assures continued production, especially in areas with weak power supply grids
- Life time monitoring of major components allows preventive maintenance. Spare parts can be available in time, drives can be serviced during normal machine down time.



YASKAWA Europe GmbH

Drives & Motion Division Hauptstr. 185 65760 Eschborn Germany

Tel: +49 6196 569-300 info@yaskawa.eu.com www.yaskawa.eu.com



Specifications are subject to change without notice for ongoing product modifications and improvements.
© YASKAWA Europe GmbH. All rights reserved.